Test Report: PMP23377 Four-Switch, Buck-Boost DC/DC Converter Reference Design



Description


This reference design is a four-switch, buck-boost DC/DC converter used for battery backup unit (BBU) applications, targeting Open Compute Project[®] (OCP) Open Rack V3 Power BBU specifications. This design has a 1.4kW power capability. The converter works in either buck, buck-boost, or boost mode depending on the V_{in} and V_{out} voltage. The converter transients smoothly between each mode. Peak current mode control is employed in this design, providing a fast load transient response. Relying on the LM51770 features, no extra driver is needed for field-effect transistors.

Features

- 1.4kW power capability per phase then N number of phases can be connected in parallel for higher power battery discharge operation
- Bidirectional conversion under varying V_{in}-V_{out}
- Multimode operation: seamless transitions between buck to buck-boost and buck-boost to boost
- Integrated average input and output current monitor or limiter either in input or output
- Peak efficiency > 98.5%. Exceptional high load efficiency for V_{in} ≅ V_{out} over the full range of the output current
- Meets OCP-V3, 50V BBU power conversion function

Applications

- Battery backup unit (BBU)
- Rack and server power



Bottom of Board



Angled Board



Top of Board

1 Test Prerequisites

1.1 Voltage and Current Requirements

Table 1-1. Volta	ge and Current	t Requirements
------------------	----------------	----------------

PARAMETER	SPECIFICATIONS		
V _{in} (Battery)	36V to 56V		
V _{out} (System)	53V		
Switching Frequency	200kHz		
Maximum Discharge Current	22.64A		
Peak Efficiency	98.5%		

1.2 Required Equipment

- DC source: 80V, 50A
- Electronics load: 100V, 300A
- DC source: 12V, 1A
- DC source: 12V, 2A Fan

1.3 Dimensions

Length × width: 58.9mm × 40.5mm; height: 16mm (PCB thickness: 1.6mm).

1.4 Test Setup

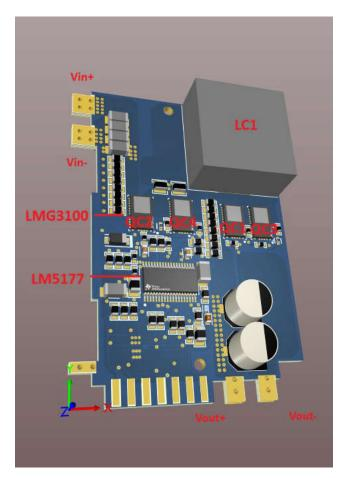


Figure 1-1. Test Setup

2 Four-Switch, Buck-Boost DC/DC Converter Reference Design



2 Testing and Results

2.1 Efficiency Graphs

Efficiency is shown in Figure 2-1 through Figure 2-4 for 42V_{in}, 48V_{in}, 53V_{in}, and 58V_{in} to 53V_{out}.

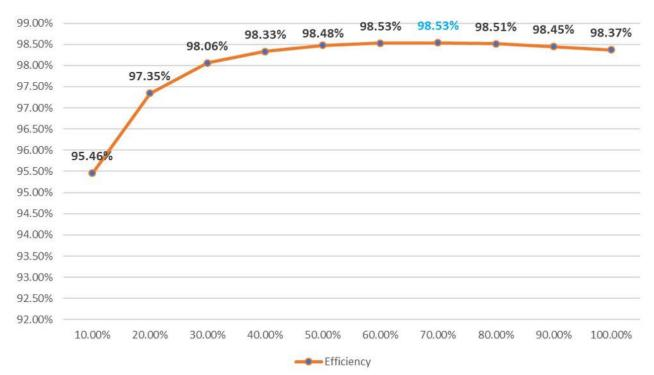
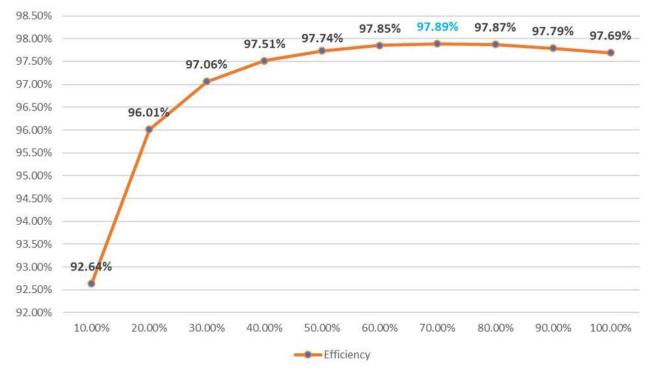
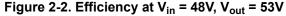
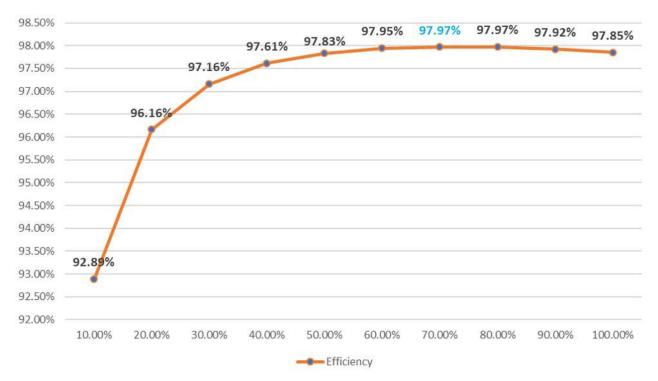


Figure 2-1. Efficiency at V_{in} = 42V, V_{out} = 53V









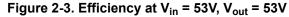




Figure 2-4. Efficiency at V_{in} = 58V, V_{out} = 53V

2.2 Efficiency Data

Efficiency data is shown in Table 2-1 through Table 2-4.

	Table 2-1. 42V to 53V Efficiency Data						
V _{in} (V)	l _{in} (A)	V _{out} (V)	I _{out} (A)	EFFICIENCY (%)	TEMPERATURE (°C)		
42.007	2.9964	53.046	2.265	95.46	43.2		
42	5.8835	53.043	4.535	97.35	42.2		
42.003	8.7631	53.041	6.805	98.06	45.7		
42.007	11.653	53.042	9.075	98.33	49.6		
42	14.55	53.044	11.345	98.48	52.9		
42.003	17.45	53.042	13.615	98.53	61.4		
42.004	20.358	53.042	15.885	98.53	66.2		
42.005	23.272	53.044	18.155	98.51	72.4		
42.007	26.199	53.046	20.425	98.45	80.9		
42	29.14	53.049	22.695	98.37	89.2		

Table 2-2. 48V to 53V Efficiency data

V _{in} (V)	l _{in} (A)	V _{out} (V)	I _{out} (A)	EFFICIENCY (%)	TEMPERATURE (°C)
48.001	2.7015	53.038	2.27	92.64	49.6
48.009	5.218	53.034	4.54	96.01	55.3
48.005	7.7451	53.031	6.81	97.06	59
48.003	10.28	53.025	9.08	97.51	63.3
48.001	12.823	53.026	11.35	97.74	68.5
48.008	15.37	53.032	13.62	97.85	74.8
48.005	17.927	53.031	15.89	97.89	81.6
48.001	20.494	53.033	18.16	97.87	90.2
48.006	23.079	53.046	20.43	97.79	102.6
48.004	25.677	53.057	22.7	97.69	115.2

Table 2-3. 53V to 53V Efficiency Data

V _{in} (V)	I _{in} (A)	V _{out} (V)	I _{out} (A)	EFFICIENCY (%)	TEMPERATURE (°C)
53.003	2.4395	53.026	2.27	92.89	51.3
53.004	4.7175	53.02	4.54	96.16	54.2
53.004	7.0057	53.017	6.81	97.16	57.5
53.004	9.299	53.015	9.08	97.61	61.4
53.005	11.599	53.015	11.35	97.83	65.7
53.005	13.904	53.018	13.62	97.95	71.7
53.005	16.22	53.023	15.89	97.97	78.5
53.004	18.538	53.025	18.16	97.97	86.1
53.003	20.869	53.03	20.43	97.92	94.9
53.003	23.207	53.034	22.7	97.85	104.9



Table 2-4. 58V to 53V Efficiency Data						
V _{in} (V)	I _{in} (A)	V _{out} (V)	I _{out} (A)	EFFICIENCY (%)	TEMPERATURE (°C)	
58.006	2.2678	53.047	2.27	91.34	52.6	
58.009	4.3548	53.042	4.54	95.22	53.6	
58.003	6.4423	53.034	6.81	96.58	57.2	
58.006	8.536	53.028	9.08	97.19	61.1	
58.01	10.635	53.019	11.35	97.50	65.8	
58.001	12.745	53.017	13.62	97.65	71	
58.004	14.855	53.019	15.89	97.74	77	
58.006	16.971	53.022	18.16	97.78	84.1	
58.002	19.102	53.027	20.43	97.75	92.6	
58.004	21.234	53.032	22.7	97.72	101.7	

IMPORTANT NOTICE AND DISCLAIMER

TI PROVIDES TECHNICAL AND RELIABILITY DATA (INCLUDING DATA SHEETS), DESIGN RESOURCES (INCLUDING REFERENCE DESIGNS), APPLICATION OR OTHER DESIGN ADVICE, WEB TOOLS, SAFETY INFORMATION, AND OTHER RESOURCES "AS IS" AND WITH ALL FAULTS, AND DISCLAIMS ALL WARRANTIES, EXPRESS AND IMPLIED, INCLUDING WITHOUT LIMITATION ANY IMPLIED WARRANTIES OF MERCHANTABILITY, FITNESS FOR A PARTICULAR PURPOSE OR NON-INFRINGEMENT OF THIRD PARTY INTELLECTUAL PROPERTY RIGHTS.

These resources are intended for skilled developers designing with TI products. You are solely responsible for (1) selecting the appropriate TI products for your application, (2) designing, validating and testing your application, and (3) ensuring your application meets applicable standards, and any other safety, security, regulatory or other requirements.

These resources are subject to change without notice. TI grants you permission to use these resources only for development of an application that uses the TI products described in the resource. Other reproduction and display of these resources is prohibited. No license is granted to any other TI intellectual property right or to any third party intellectual property right. TI disclaims responsibility for, and you will fully indemnify TI and its representatives against, any claims, damages, costs, losses, and liabilities arising out of your use of these resources.

TI's products are provided subject to TI's Terms of Sale or other applicable terms available either on ti.com or provided in conjunction with such TI products. TI's provision of these resources does not expand or otherwise alter TI's applicable warranties or warranty disclaimers for TI products.

TI objects to and rejects any additional or different terms you may have proposed.

Mailing Address: Texas Instruments, Post Office Box 655303, Dallas, Texas 75265 Copyright © 2025, Texas Instruments Incorporated